

Human TRAIL



www.mesoscale.com®

Ordering Information

MSD Customer Service Phone: 1-240-314-2795 Fax: 1-301-990-2776 Email: CustomerService@ mesoscale.com

Scientific Support

Phone: 1-240-314-2798 Email: ScientificSupport@ mesoscale.com

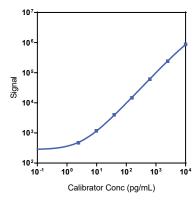
Company Address

Meso Scale Discovery A division of Meso Scale Diagnostics, LLC. 1601 Research Boulevard Rockville, MD 20850-3173 USA

Product Options	Catalog Number	Description	
Multiplex	K15067M, K25067M K151AEM, K251AEM K151ACM, K251ACM	U-PLEX Biomarker Group 1 (human) U-PLEX Immuno-Oncology Group 1 (human) U-PLEX Metabolic Group 1 (human)	
Singleplex	K151XTK-1/-2/-4	U-PLEX Human TRAIL Assay with SECTOR™ plates	
	K151XTK-21/-22/-24	U-PLEX Human TRAIL Assay with QuickPlex Ultra™ plates	
	K251XTK-2/-4	U-PLEX Human TRAIL Assay with 384-well plates	
Antibody Set	B21XT-2/-3	U-PLEX Human TRAIL Antibody Set	
Protocol	U-PLEX Product Inserts are available at http://www.mesoscale.com		

The MESO SCALE DISCOVERY® U-PLEX platform was designed to provide ultimate flexibility for detection of biomarkers in a wide variety of sample types. This datasheet provides the representative performance of the U-PLEX® Human TRAIL Assay tested on U-PLEX 96-well SECTOR plates run as a multiplex. The data do not represent the product specifications. Under your experimental conditions, the assay may perform differently from the representative data. U-PLEX assays are offered in either singleplex or multiplex; both are available on 96- or 384-well plates. See a U-PLEX product insert for instrument compatibility.

Representative Calibration Curve and Sensitivity



Assay	Median LLOD (pg/mL)	LLOD Range (pg/mL)	
TRAIL	0.66	0.61-0.84	

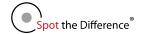
The Calibrator curve was fitted with a 4-parameter logistic model with a $1/Y^2$ weighting. The lower limit of detection (LLOD) is a calculated concentration corresponding to 2.5 standard deviations above the background (zero Calibrator).

Precision

Control	Average Conc. Average Intra-run Conc. (pg/mL) (%CV)		Inter-run Conc. (%CV)
High	894	3.3	8.8
Mid	253	5.7	9.9
Low	66	6.6	11.8

Controls were made by spiking Calibrator into assay diluent at 3 levels within the quantitative range of the assay. Average intra-run concentration %CV is the average %CV of the control replicates within an individual run. Inter-run concentration %CV is the variability of controls across multiple runs.

For Research Use Only. Not for use in diagnostic procedures.





MSD® U-PLEX Human TRAIL

Tested Samples

Sample Type	Serum (N=10)	Plasma (N=10)	
Median (pg/mL)	103	98	
Range (pg/mL)	78-162	42-145	
% Detected	100	100	

Normal serum and plasma samples were tested without dilution prior to the assay.

Dilution Linearity

Serum			EDTA Plasma		
Fold Dilution		% Recovery Range	Fold Dilution	Average % Recovery	% Recovery Range
2	98	96-103	2	101	87-115
4	99	92-113	4	102	83-123
8	87	80-92	8	96	75-115

Normal human serum and EDTA plasma were spiked with Calibrator and tested at different dilutions. Undiluted samples were tested to determine the expected concentration of the analyte. Samples may benefit from additional dilution with assay diluent to reduce matrix effects.

% Recovery = (measured concentration / expected concentration) x 100

Spike Recovery

	Serum		EDTA Plasma	
Spike Level	Average % Recovery	% Recovery Range	Average % Recovery	% Recovery Range
High	92	87-96	99	95-103
Mid	96	92-102	102	93-107
Low	102	97-108	103	81-111

Normal serum and plasma were spiked with Calibrator at 3 levels. Undiluted samples were tested to determine the expected concentration of the analyte. Samples may benefit from additional dilution with assay diluent to reduce matrix effects.

% Recovery = (measured concentration / expected concentration) x 100

Specificity

To assess specificity, the TRAIL Antibody Set was tested individually against a larger panel of analytes for nonspecific binding (APRIL/TNFSF13, BAFF-R/TNFRSF13C, BCMA/TNFRSF17, BDNF, C-Peptide, CD20, CD27, CD28, CD40L (soluble), CD276/B7-H3, CTACK, CTLA-4, Desghrelin, ENA-78, Eotaxin, Eotaxin-2, Eotaxin-3, EPO, E-Selectin, FGF (basic), FGF-23, FLT3L, Fractalkine, FSH, Galectin-9, G-CSF, GITRL/TNFSF18, GITR/TNFRSF18, Ghrelin (Ser3-octanoylated), gp130 (soluble), GIP (1–42), GIP (3–42), GLP-1 (7–36), GLP-1 (9–36), GM-CSF, Granzyme A, Granzyme B, GR0- α , HAVCR2/TIM-3, HVEM/TNFRSF14, ICOS, ICOS-L/B7-H2, I-309, IFN- α 2a, IFN- α 4, IL-1 α 5, IL-1 α 6, IL-1 α 7, IL-1 α 8, IL-1 α 8, IL-1 α 8, IL-1 α 9, IL-1 α 9

% Nonspecificity = (nonspecific signal / specific signal) x 100

Diluent Compatibility

Diluents 57 and 3 are provided with this assay. MSD offers a range of assay and antibody diluents for separate purchase. Depending on your assay needs, other diluents may be tested.


Assay Components

Calibrator: TRAIL is included in Calibrator 10 The TRAIL Calibrator is a full-length recombinant protein expressed in E. coli.

Antibodies: The U-PLEX Human TRAIL Assay uses a mouse monoclonal antibody for capture and a goat polyclonal antibody for detection.

Assay generation: A

Note: This datasheet contains representative assay performance data. In custom multiplex formats, the assay may perform differently from the representative data shown.



MESO SCALE DISCOVERY, MESO SCALE DIAGNOSTICS, www.mesoscale.com, MSD, MSD (design), QuickPlex Ultra, SECTOR, U-PLEX, U-PLEX (design), 96 WELL SMALL-SPOT (design), and Spot the Difference are trademarks and/or service marks of Meso Scale Diagnostics, LLC.

©2016-2025 Meso Scale Diagnostics, LLC. All rights reserved.